



Silverware Drawer Kit

Assembly instructions:

- 1. Line the drawer base with self-adhesive felt.
- 2. Mount the holders (glue-in) silverware must lie at right angle to drawer movement.
- 3. Knife holders: adjoining knives must always face in opposite directions (see photo below).





Felt Cloth

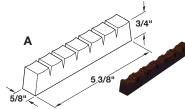
- For lining the drawer bottom
- Non-tarnish, self-adhesive

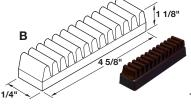
W \times L: 548 \times 914 mm (23 \times 36")

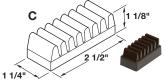
Material: Felt

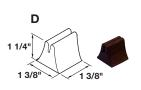
Color	Item No.
green	891.22.000
brown	891.22.100
maroon	891.22.110
black	891.22.300











Holders

• Self-adhesive

Material: Plastic with Felt covering; Color: brown

Material. Flastic With Felt Covering, Color. brown						
Specifications	А	В	С	D	Item No.	
Set consists of:	2	3	-	2	891.21.111	
For 50 pieces:	12 knives	12 forks. 12 spoons, 12 teaspoons		2 large items		
Set consists of:	2	4	1	4	891.21.120	
For 70 pieces:	12 knives	24 forks, 12 spoons, 12 teaspoons	6 small items	4 large items		
Set consists of:	4	5	-	6	891.21.139	
For 90 pieces:	24 knives	36 forks, 12 spoons, 12 teaspoons		6 large items		

Dimensions in mm Inches are approximate