



# Battery Powered Electronic Locking Systems Dialock® LockerLock – RFID

#### **Programming Options**

- Simple Programming features default setting
- Wellness Function user selects any one open cabinet or locker

#### **Complete Programming**

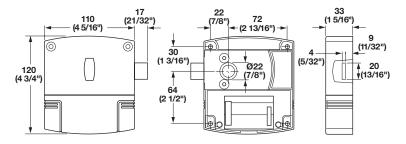
Windows based modules for Personnel, Hotel and Clinic applications.

#### Note

Dialock® programming software and hardware not included in this catalog, contact the Dialock® dept. for details







**Overlay Installation** 

#### **Technical Data**

Can be mounted on left hand or right hand door Memorizes up to 228 user keys Memorizes last 150 key uses

(Complete Programming feature only)
Requires (4) 1.5V/DC AA Premium Batteries

- Replacement after 10,000 cycles
- Under low power, locking is not possible
- Batteries accessible only with special tool

Includes locker label without number

## Tag-it™

- For use on locker or casework doors
- Transmitter and receiver for exchange with Dialock® key
- Red/Green LED for visual indication of programming progress and key authorization (on interior box)
- Catch has 2 visible states:

Open – with push button extended Locked – with push button retracted

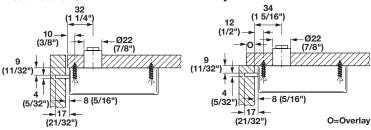
- To lock and unlock press the push button with an authorized key
- Optional
  - Wellness Function
  - Free choice of open lockers
  - Any key can lock then open any locker
  - Emergency Master Key
  - Requires Info Terminal
- Mounts to inside of door with 4 wood screws
- Utilizes Tag-it<sup>™</sup> technology
- For use with Dialock® Tag-it™ keys

Material: Plastic

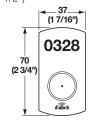
Color	Item No.
gray	231.90.013



### Inset Installation



For door thickness: 13–19 mm (1/2"–3/4") Minimum cabinet width: 140 mm (5 1/2")





## Locker/Cabinet Label

- With numbers special order, specify 4 digit number
- Trim and label locks push button

Material: Plastic

Color	Item No.
silver	231.81.000

LockerLock accessories	Page 10.81
Flat head screws	Pages 11.137-11.138, 11.140

Dimensions in mm Inches are approximate

10