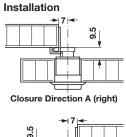


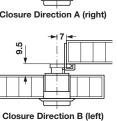


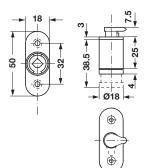
Modular Removable Core Locking System - SYMO 3000 **Sliding Door Locks**

- The rotary bolt further protects sliding doors against being pushed in
- The lock can only be locked and unlocked with the key









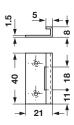
Push and Turn Lock

- For cylinder cores that are inserted from the front on-site
- Closure direction: 180°

Material: Zinc die-cast; Finish: nickel-plated

Locking direction	Item No.
closure direction A (right)	234.67.610
closure direction B (left)	234.67.660





Angled Striking Plate

- For SYMO 3000 push and turn lock
- Screw-mount

Material: Steel

Finish	Item No.
galvanized	239.01.910

10

Lock cores	Page 10.26

Dimensional data not binding. We reserve the right to alter specifications without notice.